

*Lancet*. Author manuscript; available in PMC 2014 November 20.

Published in final edited form as:

Lancet. 2014 April 12; 383(9925): 1325-1332. doi:10.1016/S0140-6736(13)61613-X.

# Auditory and non-auditory effects of noise on health

## Mathias Basner, MD,

Unit for Experimental Psychiatry, Division of Sleep and Chronobiology, Department of Psychiatry, University of Pennsylvania Perelman School of Medicine, Philadelphia, PA, USA

## Wolfgang Babisch, PhD,

Department of Environmental Hygiene, Federal Environment Agency, Berlin, Germany

#### Prof. Adrian Davis, PhD,

Public Health England, Wellington House, Waterloo Road, London, UK. Ear Institute, University College, London, UK

#### Mark Brink, PhD,

D-MTEC Public and Organizational Health, ETH Zurich, Zurich, Switzerland

#### Charlotte Clark, PhD,

Centre for Psychiatry, Wolfson Institute of Preventive Medicine, Barts and London School of Medicine and Dentistry, Queen Mary University of London, UK

#### Sabine Janssen, PhD, and

Department of Urban Environment and Safety, TNO (Netherlands Organization for Applied Scientific Research), Delft, Netherlands

## Prof. Stephen Stansfeld, PhD

Centre for Psychiatry, Wolfson Institute of Preventive Medicine, Barts and London School of Medicine and Dentistry, Queen Mary University of London, UK

#### Abstract

Noise is pervasive in everyday life and can cause both auditory and non-auditory health effects. Noise-induced hearing loss remains highly prevalent in occupational settings, and is increasingly caused by social noise exposure (eg, through personal music players). Our understanding of molecular mechanisms involved in noise-induced hair-cell and nerve damage has substantially increased, and preventive and therapeutic drugs will probably become available within 10 years. Evidence of the non-auditory effects of environmental noise exposure on public health is growing.

Correspondence to: Dr Mathias Basner, Unit for Experimental Psychiatry, Division of Sleep and Chronobiology, Department of Psychiatry, University of Pennsylvania Perelman School of Medicine, Philadelphia, PA 19104–6021, USA, basner@upenn.edu.

#### Contributors

MBA wrote the abstract, the section about noise effects on sleep, and the conclusion; did a literature search for the section about noise effects on sleep; contributed panel 2; and helped to design figure 1. WB wrote the introduction to the section about non-auditory health effects; did the literature search for and wrote the section on cardiovascular noise effects; and contributed figures 2 and 3. AD did the literature search for and wrote the chapter on auditory effects of noise on health. MBR did the literature search for and wrote the section on the effects of hospital noise. CC did the literature search for and wrote the section on the effects of noise on cognitive performance. SJ did the literature search for and wrote the section on community effects of noise. SS wrote the introduction. All authors read and revised the Review.

#### Conflicts of interest

We declare that we have no conflicts of interest.

Observational and experimental studies have shown that noise exposure leads to annoyance, disturbs sleep and causes daytime sleepiness, affects patient outcomes and staff performance in hospitals, increases the occurrence of hypertension and cardiovascular disease, and impairs cognitive performance in schoolchildren. In this Review, we stress the importance of adequate noise prevention and mitigation strategies for public health.

## Introduction

Evolution has programmed human beings to be aware of sounds as possible sources of danger. Noise, defined as unwanted sound, is a pollutant whose effects on health have been neglected, despite the ability to precisely measure or calculate exposure from peak levels or energy averaged over time (panel 1, figure 1). Although people tend to habituate to noise exposure, degree of habituation differs for individuals and is rarely complete.<sup>2</sup> If exposure to noise is chronic and exceeds certain levels, then negative health outcomes can be seen. Health effects were first recognised in occupational settings, such as weaving mills, where high levels of noise were associated with noise-induced hearing loss.<sup>3</sup> Occupational noise is the most frequently studied type of noise exposure. Research focus has broadened to social noise (eg, heard in bars or through personal music players) and environmental noise (eg, noise from road, rail, and air traffic, and industrial construction). These noise exposures have been linked to a range of non-auditory health effects including annoyance, 4 sleep disturbance,<sup>5</sup> cardiovascular disease,<sup>6,7</sup> and impairment of cognitive performance in children.<sup>8</sup> The health effects of noise from entertainment venues and from neighbours are elusive, but nevertheless, cause many complaints to local authorities. The meaning attributed to sounds might affect our response to them—eg, the response to aircraft noise might differ between an airport employee and a resident who fears long-term health consequences due to the noise exposure. Noise is pervasive in urban environments and the availability of quiet places is decreasing. In the European Union, about 56 million people (54%) living in areas with more than 250 000 inhabitants are exposed to road traffic noise of more than average L<sub>DEN</sub> 55 dB per year, which is thought to be risky to health. Thus, understanding of occupational and environmental noise is important for public health. In this Review, we summarise knowledge and research related to noise exposure and both auditory and nonauditory health effects.

Panel 1	
	Glossary of terms used to describe sound
Sound pressure level	Sound pressure level is a logarithmic measure of the effective pressure of a sound relative to a reference value. It is measured in decibels (dB, see below) higher than a reference level. The reference sound pressure in air is $20~\mu\text{Pa}~(2\times10^{-5}~\text{Pa})$ , which is thought to be the human hearing threshold at a sound frequency of 1000 Hz.
dB scale	A logarithmic scale to measure sound pressure level. A two-fold increase in sound energy (eg, two identical jackhammers instead of one) will cause the sound pressure level to increase by 3 dB. A ten-

fold increase in sound energy (10 jackhammers) will cause the sound pressure level to increase by 10 dB, which is perceived as about twice as loud.

L<sub>max</sub> The highest sound pressure level in a given time period.

 $L_{\rm eq}$  Average level of sound pressure within a certain time period. If the A-filter is used for frequency-weighting (figure 1), the average level is referred to as  $L_{\rm Aeq}$ . The filter and time period used for averaging are

often indicated in subscript—eg, L<sub>Aeq8h</sub>, L<sub>Aeq23-7h</sub>, or L<sub>night</sub>.

filtered average sound pressure level, measured over a 24 h period, with a 10 dB penalty added to the night (2300–0700 h or 2200–0600 h, respectively), and a 5 dB penalty added to the evening period (1900–2300 h or 1800–2200 h, respectively), and no penalty added to the average level in the daytime (0700–1900 h or 0600–1800 h, respectively). The  $L_{DN}$  measure is similar to the  $L_{DEN}$ , but omits the 5 dB penalty during the evening period. The penalties are introduced to indicate people's extra sensitivity to noise during the night and evening. Both  $L_{DEN}$  and  $L_{DN}$  are based on A-weighted sound pressure levels, although this factor is not usually indicated in subscript.

# Auditory health effects

#### Noise-induced hearing loss

Noise is the major preventable cause of hearing loss. Noise-induced hearing loss can be caused by a one-time exposure to an intense impulse sound (such as gunfire), or by steady state long-term exposure with sound pressure levels higher than  $L_A$  75–85 dB—eg, in industrial settings. The characteristic pathological feature of noise-induced hearing loss is the loss of auditory sensory cells in the cochlea. Because these hair cells cannot regenerate in mammals, no remission can occur; prevention of noise-induced hearing loss is the only option to preserve hearing. Hearing loss leading to the inability to understand speech in everyday situations can have a severe social effect. It can also affect cognitive performance and decrease attention to tasks. Accidents and falls are also associated with undiagnosed hearing loss, with excess mortality of 10–20% in 20 years.  $^{10}$ 

Noise-induced hearing loss is a public health problem. Global Burden of Disease 2010<sup>11</sup> estimated that 1·3 billion people are affected by hearing loss and investigators rated hearing loss as the 13th most important contributor (19·9 million years, 2·6% of total number) to the global years lived with disability (YLD). Adult-onset hearing loss unrelated to a specific disease process accounted for 79% of YLD from hearing loss. In the USA and Europe, 26% of adults have a bilateral hearing disorder that impairs their ability to hear in noisy environments, and a further 2% have substantial unilateral hearing issues. Age-adjusted

prevalence is similar in Asia. WHO estimates that 10% of the world population is exposed to sound pressure levels that could potentially cause noise-induced hearing loss. In about half of these people, auditory damage can be attributed to exposure to intense noise. <sup>13</sup>

#### Search strategy and selection criteria

We searched PubMed, Science Citation Index Expanded, and Social Sciences Citation Index, and references from relevant articles for English language articles from Jan 1, 1980, to Feb 1, 2013, using the search terms: "hearing loss", "tinnitus", "annoyance", "cardiovascular disease", "hypertension", "high blood pressure", "myocardial infarction", "stroke", "sleep", "cognitive performance", "reading ability", and "hospital", in combination with "noise". Each author did their own search, and is also a subject matter expert in their field. We focused on articles published in the past 5 years; however, used older articles if they represent seminal research or are necessary to understand more recent findings. We included reports from recent meetings if we regarded them to be relevant.

Tinnitus—ie, change in sound perception, such as ringing, that cannot be attributed to an external source—often follows acute and chronic noise exposure, and persists in a high proportion of affected individuals for extended periods. <sup>14</sup> Tinnitus can affect quality of life in several ways, including through sleep disturbance, depression, or the inability to sustain attention. <sup>15</sup> The fact that hearing loss and tinnitus are reported in combination suggests that both symptoms share common pathophysiological pathways.

## Occupational noise-induced hearing loss

Despite the introduction of standards for hearing protection, reduction in occupational noise exposure in developed countries, and extensive public health efforts, hearing loss induced by exposure to occupational noise remains a dilemma and is the focus of extensive research. Noise-induced hearing is the most common occupational disease in the USA: about 22 million US workers are exposed to hazardous noise levels at work, and, annually, an estimated US\$242 million is spent on compensation for hearing loss disability. <sup>16</sup>

Many countries enforce general health and safety legislation that specifies maximum exposure levels and requirements for action, including noise assessments, regular audiometric testing, protective equipment, and monitoring, which are intended to protect both workers and the public from excessive noise exposure. However, the available evidence for associations between occupational noise exposure and hearing loss is complex and its quality varies. Many studies have a lack of appropriate non-exposed controls, and longitudinal studies are scarce. Contributors to a Cochrane collaboration review<sup>17</sup> concluded that "higher quality prevention programs, better quality of studies especially in the field of engineering controls and better implementation of legislation are needed to better prevent noise-induced hearing loss". This Review also indicated that current efforts for hearing loss prevention focus on hearing protection rather than on noise control.

The exact level of noise exposure in industrial settings that carries risk of hearing damage is debated internationally. For example, in the UK, the Control of Noise at Work Regulations

 $(2005)^{18}$  set levels for action at  $L_{Aeq8h}$  80 dB (protection made available) and 85 dB (protection mandatory). A 3 year follow-up investigation of 19 UK companies that had varying degrees of compliance reported that these values were safe. <sup>19</sup> However, studies with a longer follow-up are needed to lend support to these findings. The US Occupational Safety and Health Administration (OSHA) promotes less strict standards than do others and sets the permissible exposure limit at  $L_{Aeq8h}$  90 dB. However, according to OSHA regulations, employers have to implement a hearing conservation programme if workers are exposed to levels higher than  $L_{Aeq8h}$  85 dB. Although noise-induced hearing loss is well recognised in industrial settings, individuals with other occupations such as musicians  $^{20,21}$  or those working for the military,  $^{22,23}$  also contribute substantially to the overall burden of noise-induced hearing loss.

#### Social noise exposure

Excessive noise is often accepted as part of the recreational environment. Although occupational noise has decreased since the early 1980s, the number of young people with relevant degrees of social noise exposure has tripled in the same period. <sup>24</sup> A growing body of work is assessing the risk of hearing loss in adolescents due to personal music player use. <sup>25</sup> In one study, 66% of young adults attending nightclubs or rock concerts in the Nottingham area of England reported temporary auditory effects or tinnitus. <sup>24</sup> Prospective cohort studies like OHRKAN<sup>26</sup> are needed to conclude whether widespread exposure to loud music in adolescence increases the prevalence of hearing loss and tinnitus in older ages. Both safer products and public health campaigns are needed to reduce the risk of hearing loss from personal music player use. Noise-cancelling headphones are effective preventive measures for reducing hazards for users of personal music players. <sup>27</sup>

## Noise-induced hearing loss and age

Noise-induced hearing loss is determined by noise exposure and life-course events, all age groups can be affected. Exposure to different types of noise from early childhood might have cumulative effects on hearing impairment in adulthood. Evidence is increasing that early social and biological factors might affect hearing in middle age (eg, a study of patients assessed at age 45 years<sup>28</sup>). Prevalence of hearing loss is highly related to age.<sup>29</sup> How noise and age interact is a major gap in the specialty's knowledge. Data suggest that pathological but sublethal changes from early noise exposure substantially increase risk of inner ear ageing and related hearing loss.<sup>30,31</sup> In addition to noise, factors such as alcohol and tobacco use and hyperglycaemia are associated with age-related hearing loss. Thus, public health initiatives need to address both general health and auditory health.

#### Scientific advances and therapeutic strategies

In the past 5 years, several studies and advances have improved understanding of the causes and factors affecting susceptibility to noise-induced hearing loss. Noise-induced hearing loss is widely accepted to be a symptom of a complex disease that results from the interaction of genetic and environmental factors. Heritability might explain up to 50% of hearing loss variability in individuals after exposure to noise, but definitive studies are needed. Identification of susceptibility genes might help to identify the population at high risk and improve targeted hearing protection in predisposed individuals.<sup>32</sup> Much progress has been

made in the understanding of molecular mechanisms involved in hair-cell and nerve damage. Recent research from investigators using stem cells to recover the damaged sensory circuitry in the cochlea is at a very early stage, but could lead to potential therapeutic strategies. Attention is increasing on the risks of combined exposure to high-level noise and ototoxic drugs, which can affect the structures of the inner ear and the auditory nerves. A small but substantial number of people have hearing loss as a complication of cancer treatments such as cisplatin, which might be further exacerbated by high levels of noise (eg, in MRI scanners).

Several therapeutic avenues have been recently explored, and oral drugs to protect against noise-induced hearing loss are expected to become available in the next 10 years. <sup>13</sup> Investigators have reported that oxidative stress could contribute to cochlear cell damage; antioxidant compounds, such as glutathione, have improved noise-induced hearing loss in animals and might prevent noise-induced hearing loss. <sup>36,37</sup> An oral otoprotective drug, D-methionine, prevents noise-induced hearing loss in animals even when first given within hours after a noise exposure; however, only formal clinical trials will provide the data needed to assess safety and efficacy in human beings. <sup>38</sup> Clinical trials of D-methionine in the US Army, funded by the US Department of Defense, are scheduled to begin soon (NCT01345474). <sup>38</sup>

## Diagnosis of noise-induced hearing loss

The development of otoacoustic emission testing has been an important technological advance in audiological assessment. Otoacoustic emissions are a release of acoustic energy from the cochlea that can be recorded in the ear canal. Otoacoustic emission testing is used to identify hearing defects in newborn babies and young children. Hall and Lutman<sup>39</sup> reported that otoacoustic emission testing was twice as sensitive as was audiometry to detect a change in hearing threshold level and suggested that it could improve monitoring for noise-induced hearing loss in the workplace. A longitudinal study<sup>40</sup> also suggested that otoacoustic emissions could indicate noise-induced changes in the inner ear undetected by audiometric tests. Otoacoustic emissions might therefore be a superior diagnostic predictor for noise-induced hearing loss, but further longitudinal studies are needed to show whether otoacoustic emission testing can replace standard audiometry or whether the two techniques have complementary roles.<sup>19</sup>

# Non-auditory health effects

#### Introduction

The most investigated non-auditory health endpoints for noise exposure are perceived disturbance and annoyance, cognitive impairment (mainly in children), sleep disturbance, and cardiovascular health. WHO estimated that in high-income western European countries (population about 340 million people), at least 1 million healthy life-years (disability-adjusted life-years) are lost every year because of environmental noise (figure 2).<sup>14</sup>

#### **Annoyance**

Annoyance is the most prevalent community response in a population exposed to environmental noise. Noise annoyance can result from noise interfering with daily activities, feelings, thoughts, sleep, or rest, and might be accompanied by negative responses, such as anger, displeasure, exhaustion, and by stress-related symptoms. <sup>41</sup> In severe forms, it could be thought to affect wellbeing and health, and because of the high number of people affected, annoyance substantially contributes to the burden of disease from environmental noise (figure 2). <sup>14</sup> Investigators have proposed standardised questions about residents' long-term annoyance in their home for use in surveys. <sup>42</sup> Additionally, investigators have gathered substantial data for community annoyance in residents exposed to noise in their home, based on which exposure—response relationships were derived (eg, for wind turbines). <sup>4,43,44</sup> These relations can be used in strategic or health impact assessments for estimating long-term annoyance in fairly stable situation s. Although the overall community response depends on societal values and is most relevant to the guidance of policy, several personal (eg, age and noise sensitivity) and situational characteristics (eg, dwelling insulation) might affect the individual degree of annoyance. <sup>41,44</sup>

#### Cardiovascular disease

Both short-term laboratory studies of human beings and long-term studies of animals have provided biological mechanisms and plausibility for the theory that long-term exposure to environmental noise affects the cardiovascular system and causes manifest diseases (including hypertension, ischaemic heart diseases, and stroke). <sup>45</sup> Acute exposure to different kinds of noise is associated with arousals of the autonomic nervous system and endocrine system. <sup>46</sup> Investigators have repeatedly noted that noise exposure increases systolic and diastolic blood pressure, changes heart rate, and causes the release of stress hormones (including catecholamines and glucocorticoids). <sup>45</sup> The general stress model is the rationale behind these reactions. Potential mechanisms are emotional stress reactions due to perceived discomfort (indirect pathway), and non-conscious physiological stress from interactions between the central auditory system and other regions of the CNS (direct pathway). The direct pathway might be the predominant mechanism in sleeping individuals, even at low noise levels.

Chronic exposure can cause an imbalance in an organism's homoeostasis (allostatic load), which affects metabolism and the cardiovascular system, with increases in established cardiovascular disease risk factors such as blood pressure, blood lipid concentrations, blood viscosity, and blood glucose concentrations. <sup>45,47</sup> These changes increase the risk of hypertension, arteriosclerosis, and are related to severe events, such as myocardial infarction and stroke. Studies of occupational <sup>48–50</sup> and environmental <sup>7,51–53</sup> epidemiology have shown a higher prevalence and incidence of cardiovascular diseases and mortality in highly noise-exposed groups. The risk estimates for occupational noise at ear-damaging intensities tend to be higher than are those for environmental noise (at lower noise levels). Because of different acoustic characteristics for different noise sources (sound level, frequency spectrum, time course, sound level rise time, and psycho-acoustic measures) noise levels from different noise sources cannot be merged into one indicator of decibels. Different exposure–response curves are needed for different noise sources. Meta-analyses were done to quantitatively

assess the exposure–response link for transportation noise (exposure to road traffic and aircraft noise) and health effects (hypertension and ischaemic heart diseases, including myocardial infarction).  $^{6,54,55}$  The investigators derived increases in risk of between 7% and 17% per 10 dB increase in equivalent noise level  $L_{Aeq}$  (figure 3). Their results have been adjusted for known risk factors such as age, sex, socioeconomic status, smoking, body-mass index, and others. The researchers identified sex and age as effect modifiers. Studies of the combined effects of noise and air pollution showed largely independent effects,  $^{7,51-53}$  which can be explained by different mechanisms of how both exposures can affect health (cognitive and autonomic stress response vs inflammatory processes).

## Cognitive performance

WHO estimate that about 45 000 disability-adjusted life-years are lost every year in high-income western European countries for children aged 7–19 years because of environmental noise exposure (figure 2). Postulated mechanisms for noise effects on children's cognition include communication difficulties, impaired attention, increased arousal, learned helplessness, frustration, noise annoyance, and consequences of sleep disturbance on performance. Investigators have also suggested psychological stress responses as a mechanism because children are poor at appraising threats from stressors and have less well developed coping strategies than do adults. Areas with high levels of environmental noise are often socially deprived, and children from areas with high social deprivation do worse on tests of cognition than do children not exposed to social deprivation. Therefore, measures of socioeconomic position should be taken into account in the assessment of associations between noise exposure and health and cognition.

More than 20 studies have shown environmental noise exposure has a negative effect on children's learning outcomes and cognitive performance,<sup>57</sup> and that children with chronic aircraft, road traffic, or rail noise exposure at school have poorer reading ability, memory, and performance on national standardised tests than do children who are not exposed to noise at school.<sup>58–60</sup> Investigators have examined exposure–effect links between noise exposure and cognition to identify the exposure level at which noise effects begin.<sup>61,62</sup> The RANCH study of 2844 children aged 9–10 years attending 89 schools around Heathrow (London, UK), Schiphol (Amsterdam, the Netherlands), and Madrid-Barajas (Spain) airports showed a linear exposure–effect relation between aircraft noise exposure at school and a child's reading comprehension and recognition memory after adjusting for a range of socioeconomic factors.<sup>61,62</sup> A L<sub>Aeq</sub> 5 dB increase in aircraft noise exposure was associated with a 2 month delay in reading age in children in the UK and a 1 month delay in those in the Netherlands. These linear associations suggest that there is no threshold for effects and any reduction in noise level at school should improve a child's cognition.

WHO Community Noise Guidelines  $^{63}$  suggest that the background sound pressure level should not exceed  $L_{Aeq}$  35 dB during teaching sessions. Intervention studies and natural experiments have shown that reductions in noise exposure from insulation or the closure of airports are associated with improvements in cognition, suggesting that noise reduction can eliminate noise effects on cognition.  $^{58,59}$ 

#### Sleep disturbance

Panel 2

Sleep disturbance is thought to be the most deleterious non-auditory effect of environmental noise exposure (figure 2), because undisturbed sleep of a sufficient length is needed for daytime alertness and performance, quality of life, and health.<sup>5,14</sup> Human beings perceive, evaluate, and react to environmental sounds, even while asleep. <sup>64</sup> Maximum sound pressure levels as low as L<sub>Amax</sub> 33 dB can induce physiological reactions during sleep including autonomic, motor, and cortical arousals (eg, tachycardia, body movements, and awakenings).<sup>5,65</sup> Whether noise will induce arousals depends not only on the number of noise events and their acoustical properties, 2 but also on situational moderators (such as momentary sleep stage<sup>66</sup>) and individual noise susceptibility.<sup>64</sup> Elderly people, children, shift-workers, and people with a pre-existing (sleep) disorder are thought of as at-risk groups for noise-induced sleep disturbance.<sup>5</sup> Repeated noise-induced arousals interfere with sleep quality through changes in sleep structure, which include delayed sleep onset and early awakenings, reduced deep (slow-wave) and rapid eye movement sleep, and an increase in time spent awake and in superficial sleep stages. <sup>2,66</sup> However, these effects are not specific for noise, <sup>67</sup> and generally less severe than those in clinical sleep disorders such as obstructive sleep apnoea. 68 Short-term effects of noise-induced sleep disturbance include impaired mood, subjectively and objectively increased daytime sleepiness, and impaired cognitive performance. <sup>69,70</sup> Results of epidemiological studies indicate that nocturnal noise exposure might be more relevant for the creation of long-term health outcomes such as cardiovascular disease than is daytime noise exposure, <sup>71</sup> probably because of repeated autonomic arousals that have been shown to habituate to a much lesser degree to noise than other—eg, cortical—arousals.<sup>2</sup> In 2009, WHO published the Night Noise Guidelines for Europe, an expert consensus mapping four noise exposure groups to negative health outcomes ranging from no substantial biological effects to increased risk of cardiovascular disease (panel 2).<sup>72</sup> WHO regards average nocturnal noise levels of less than L<sub>Aeq,outside</sub> 55 dB to be an interim goal and 40 dB a long-term goal for the prevention of noise-induced health effects.

WHO definitions of health effects of different average night noise levels <sup>2</sup>		
Below 30 dB L <sub>Aeq,night,outside</sub>	Although individual sensitivities and circumstances may differ, it appears that up to this level no substantial biological effects are observed. L <sub>A,eq,night,outside</sub> of 30 dB is equivalent to the no observed effect level (NOEL) for night noise.	
30–40 dB LA <sub>eq,night,outside</sub>	A number of effects on sleep are observed from this range: body movements, awakening, self-reported sleep	

disturbance, arousals. The intensity of the effect depends on

Vulnerable groups (for example children, the chronically ill, and elderly people) are more susceptible. However, even in

the nature of the source and the number of events.

	the worst cases the effects seem modest. $L_{A,eq,night,outside}$ of 40 dB is equivalent to the lowest observed adverse effect level (LOAEL) for night noise.
$40-55~\mathrm{dB}$ $L_{\mathrm{Aeq,night,outside}}$	Adverse health effects are observed among the exposed population. Many people have to adapt their lives to cope with the noise at night. Vulnerable groups are more severely affected.
Above 55 dB $L_{Aeq,night,outside}$	The situation is considered increasingly dangerous for public health. Adverse health effects occur frequently, a sizeable proportion of the population is highly annoyed and sleep-disturbed. There is evidence that the risk of cardiovascular disease increases.

## Hospital noise

Although most environmental noise guidelines list hospitals as noise-sensitive facilities, studies of external (eg, traffic) noise effects on hospital environments are very rare. However, research on the understanding and prevention of indoor hospital noise effects on patients and staff has been increasing. An extensive meta-analysis of hospital sound levels indicated that hospital noise has increased by about  $L_{Aeq}$  10 dB since the 1960s. Noise levels in hospitals are now typically more than  $L_{Aeq}$  15–20 dB higher than those recommended by WHO. Hospital noise could therefore be an increasing threat to patient rehabilitation and staff performance.

The sound environment in hospitals, especially in intensive care units, can be characterised by irregularly occurring noises from sources such as medical devices (eg, alarms), telephones or pagers, conversations, door sounds, and nursing activities. Such noise worsens patient health outcomes through factors such as increased cardiovascular stress, longer healing times, increases in doses of pain-relief drugs, and increased patient readmission rates. Neonates, long-term patients, and elderly people are thought to be particularly atrisk to the effects of noise. Sleep disruption is the most common noise-related patient complaint. Researchers of a sleep laboratory study developed arousal probability curves for 14 noises typically encountered in hospitals. The most disturbing noises were intravenous pump alarms and telephone rings, which are intentionally designed to alert staff members.

Evidence of negative effects of noise on hospital staff is increasing, particularly for nurses, with noise-induced stress linked to burnout, diminished wellbeing, and reduced work performance. R Substantial proportions of staff report annoyance, irritation, fatigue, and tension headaches, which they assign to the noisy workplace environment. Noise also affects speech intelligibility and could therefore lead to misunderstandings that result in medical errors. Noise also

Improved acoustics such as sound-absorbing ceilings are relevant factors for staff performance and reduced work strain, <sup>80</sup> and have been associated with a decrease in rates of patients being readmitted to hospital. <sup>74</sup> Reduction of background sound levels and ringtone volume of telephones is recommended to improve patient recovery at night. <sup>77</sup> Researchers noted promise in reductions of rates of false alarms of medical devices and modification of staff behaviour to avoid unnecessary noise. <sup>81</sup>

## **Conclusions**

Hearing loss caused by occupational or recreational noise exposure is highly prevalent and constitutes a public health threat needing preventive and therapeutic strategies. In this Review, we emphasise that non-auditory health effects of environmental noise are manifold, serious and, because of the widespread exposure, very prevalent. These factors stress the need to regulate and reduce environmental noise exposure (ideally at the source) and to enforce exposure limits to mitigate negative health consequences of chronic exposure to environmental noise. Educational campaigns for children and adults can promote both noise-avoiding and noise-reducing behaviours, and thus, mitigate negative health consequences. Efforts to reduce noise exposure will eventually be rewarded by lower amounts of annoyance, improved learning environments for children, improved sleep, lower prevalence of cardiovascular disease, and, in the case of noise exposure in hospitals, improved patient outcomes and shorter hospital stays.

# **Acknowledgments**

We thank Dietmar Wurzel for designing and providing figure 1. MBA is partly funded by National Institutes of Health grant NR004281. CC is a member of the Airports Commission's External Advisory Panel in the UK. SS is a member of the Acoustics Review Group for ARUP High Speed Two (HS2).

#### References

- 1. Hughes RW, Jones DM. Indispensable benefits and unavoidable costs of unattended sound for cognitive functioning. Noise Health. 2003; 6:63–76. [PubMed: 14965454]
- 2. Basner M, Müller U, Elmenhorst EM. Single and combined effects of air, road, and rail traffic noise on sleep and recuperation. Sleep. 2011; 34:11–23. [PubMed: 21203365]
- 3. Stansfeld S, Haines M, Brown B. Noise and health in the urban environment. Rev Environ Health. 2000; 15:43–82. [PubMed: 10939085]
- 4. Miedema HME, Oudshoorn CGM. Annoyance from transportation noise: relationships with exposure metrics DNL and DENL and their confidence intervals. Environ Health Perspect. 2001; 109:409–16. [PubMed: 11335190]
- 5. Muzet A. Environmental noise, sleep and health. Sleep Med Rev. 2007; 11:135–42. [PubMed: 17317241]
- 6. van Kempen E, Babisch W. The quantitative relationship between road traffic noise and hypertension: a meta-analysis. J Hypertens. 2012; 30:1075–86. [PubMed: 22473017]
- 7. Sørensen M, Andersen ZJ, Nordsborg RB, et al. Road traffic noise and incident myocardial infarction: a prospective cohort study. PLoS One. 2012; 7:e39283. [PubMed: 22745727]
- 8. Stansfeld SA, Matheson MP. Noise pollution: non-auditory effects on health. Br Med Bull. 2003; 68:243–57. [PubMed: 14757721]
- 9. Babisch, W. Exposure to environmental noise: risks for health and the environment. Workshop on "sound level of motor vehicles". Directorate General for Internal Policies of the European

- Parliament; Brussels: 2012. http://www.europarl.europa.eu/document/activities/cont/201205/20120524ATT45762/20120524ATT45762EN.pdf [accessed July 11, 2013]
- Karpa MJ, Gopinath B, Beath K, et al. Associations between hearing impairment and mortality risk in older persons: the Blue Mountains Hearing Study. Ann Epidemiol. 2010; 20:452–59. [PubMed: 20470972]
- 11. Vos T, Flaxman AD, Naghavi M, et al. Years lived with disability (YLDs) for 1160 sequelae of 289 diseases and injuries 1990–2010: a systematic analysis for the Global Burden of Disease Study 2010. Lancet. 2012; 380:2163–96. [PubMed: 23245607]
- 12. Fuente A, Hickson L. Noise-induced hearing loss in Asia. Int J Audiol. 2011; 50 (suppl):S3–10. [PubMed: 21288065]
- 13. Oishi N, Schacht J. Emerging treatments for noise-induced hearing loss. Expert Opin Emerg Drugs. 2011; 16:235–45. [PubMed: 21247358]
- 14. Fritschi, L.; Brown, AL.; Kim, R.; Schwela, DH.; Kephalopoulos, S., editors. Burden of disease from environmental noise. Bonn: World Health Organization; 2011.
- 15. Davis, A.; El Refaie, A. The epidemiology of tinnitus. In: Tyler, R., editor. Tinnitus handbook. Hampshire: Cengage Learning; 2000. p. 1-23.
- 16. National Institute for Occupational Safety and Health (NIOSH). [accessed July 11, 2013] noise and hearing loss prevention. 2013. http://www.cdc.gov/niosh/topics/noise/
- 17. Verbeek JH, Kateman E, Morata TC, Dreschler WA, Mischke C. Interventions to prevent occupational noise-induced hearing loss. Cochrane Database Syst Rev. 2012; 10:CD006396. [PubMed: 23076923]
- 18. Stationery Office. [accessed July 11, 2013] The Control of Noise at Work Regulations. 2005. http://www.legislation.gov.uk/uksi/2005/1643/contents/made
- Lutman, ME.; Davis, A.; Ferguson, M. [accessed July 11, 2013] Epidemiological evidence for the effectiveness of the noise at work regulations. 2008. http://www.hse.gov.uk/research/rrpdf/ rr669.pdf
- 20. Schmidt JH, Pedersen ER, Juhl PM, et al. Sound exposure of symphony orchestra musicians. Ann Occup Hyg. 2011; 55:893–905. [PubMed: 21841154]
- 21. Jansen EJM, Helleman HW, Dreschler WA, de Laat JA. Noise induced hearing loss and other hearing complaints among musicians of symphony orchestras. Int Arch Occup Environ Health. 2009; 82:153–64. [PubMed: 18404276]
- 22. Muhr P, Rosenhall U. The influence of military service on auditory health and the efficacy of a Hearing Conservation Program. Noise Health. 2011; 13:320–27. [PubMed: 21768736]
- 23. Yankaskas K. Prelude: noise-induced tinnitus and hearing loss in the military. Hear Res. 2013; 295:3–8. [PubMed: 22575206]
- 24. Smith PA, Davis A, Ferguson M, Lutman ME. The prevalence and type of social noise exposure in young adults in England. Noise Health. 2000; 2:41–56. [PubMed: 12689478]
- 25. Scientific Committee on Emerging and Newly Identified Health Risks (SCENIHR) of the European Commission. [accessed July 11, 2013] Potential health risks of exposure to noise from personal music players and mobile phones including a music playing function. 2008. http://ec.europa.eu/health/ph\_risk/committees/04\_scenihr/docs/scenihr\_o\_017.pdf
- 26. Twardella D, Perez Alvarez C, Steffens T, Fromme H, Raab U. Hearing loss in adolescents due to leisure noise. The OHRKAN study. Bundesgesundheitsbla. 2011; 54:965–71.
- 27. Liang MJ, Zhao F, French D, Zheng YQ. Characteristics of noise-canceling headphones to reduce the hearing hazard for MP3 users. J Acoust Soc Am. 2012; 131:4526–34. [PubMed: 22712926]
- 28. Ecob R, Russ S, Davis A. BMI over the lifecourse and hearing ability at age 45 years: a population based study. Longit Life Course Stud. 2011; 2:242–59.
- 29. Davis A, Smith P, Ferguson M, Stephens D, Gianopoulos I. Acceptability, benefit and costs of early screening for hearing disability: a study of potential screening tests and models. Health Technol Assess. 2007; 11:1–294.
- 30. Kujawa SG, Liberman MC. Acceleration of age-related hearing loss by early noise exposure: evidence of a misspent youth. J Neurosci. 2006; 26:2115–23. [PubMed: 16481444]

31. Campo P, Venet T, Rumeau C, et al. Impact of noise or styrene exposure on the kinetics of presbycusis. Hear Res. 2011; 280:122–32. [PubMed: 21616132]

- 32. Sliwinska-Kowalska, M. Contribution of genetic factors to noise-induced hearing loss. In: Griefahn, B., editor. 10th international congress on noise as a public health problem of the international commission on biological effects of noise; London, UK. 2011. http://www.icben.org/proceedings.html
- 33. Chen W, Jongkamonwiwat N, Abbas L, et al. Restoration of auditory evoked responses by human ES-cell-derived otic progenitors. Nature. 2012; 490:278–82. [PubMed: 22972191]
- 34. Campo, P.; Maguin, K.; Gabriel, S., et al. [accessed July 11, 2013] Combined exposure to noise and ototoxic substances. European Agency for Safety and Health at Work (EU-OSHA). 2009. https://osha.europa.eu/en/publications/literature\_reviews/combined-exposure-to-noise-andototoxic-substances
- 35. Johnson, A-C.; Morata, TC. The Nordic Expert Group for Criteria Documentation of Health Risks from Chemicals: Occupational exposure to chemicals and hearing impairment. Gothenburg, Sweden: 2010. https://gupea.ub.gu.se/bitstream/2077/23240/1/gupea\_2077\_23240\_1.pdf [accessed July 11, 2013]
- 36. Le Prell CG, Dolan DF, Bennett DC, Boxer PA. Nutrient plasma levels achieved during treatment that reduces noise-induced hearing loss. Transl Res. 2011; 158:54–70. [PubMed: 21708356]
- 37. Le Prell, CG.; Spankovich, C. Healthy diets and dietary supplements: recent changes in how we might think about hearing conservation. In: Griefahn, B., editor. 10th International Congress on Noise as a Public Health Problem of the International Commission on Biological Effects of Noise; London, UK. 2011. http://www.icben.org/proceedings.html
- 38. Campbell, KCM. Oral pharmacologic otoprotective agents to prevent noise-induced hearing loss (NOISE-INDUCED HEARING LOSS): when dietary concentration isn't enough. In: Griefahn, B., editor. 10th International Congress on Noise as a Public Health Problem of the International Commission on Biological Effects of Noise; London, UK. 2011. http://www.icben.org/proceedings.html
- 39. Lutman, ME.; Hall, AJ. Novel methods for early identification of noise-induced hearing loss. Sudbury: HSE Books; 2000.
- Lapsley Miller JA, Marshall L, Heller LM, Hughes LM. Low-level otoacoustic emissions may predict susceptibility to noise-induced hearing loss. J Acoust Soc Am. 2006; 120:280–96.
  [PubMed: 16875225]
- 41. Ohrstrom E, Skanberg A, Svensson H, Gidlof-Gunnarsson A. Effects of road traffic noise and the benefit of access to quietness. J Sound Vibrat. 2006; 295:40–59.
- 42. Fields JM, De Jong RG, Gjestland T, et al. Standardized general-purpose noise reaction questions for community noise surveys: research and a recommendation. J Sound Vibrat. 2001; 242:641–79.
- 43. Fidell S, Mestre V, Schomer P, et al. A first-principles model for estimating the prevalence of annoyance with aircraft noise exposure. J Acoust Soc Am. 2011; 130:791–806. [PubMed: 21877795]
- 44. Janssen SA, Vos H, Eisses AR, Pedersen E. A comparison between exposure-response relationships for wind turbine annoyance and annoyance due to other noise sources. J Acoust Soc Am. 2011; 130:3746–53. [PubMed: 22225031]
- 45. Babisch, W. Cardiovascular effects of noise. In: Nriagu, JO., editor. Encyclopedia of Environmental Health. Burlington: Elsevier; 2011. p. 532-42.
- 46. Lusk SL, Gillespie B, Hagerty BM, Ziemba RA. Acute effects of noise on blood pressure and heart rate. Arch Environ Health. 2004; 59:392–99. [PubMed: 16268115]
- 47. Babisch W. Cardiovascular effects of noise. Editorial. Noise Health. 2011; 13:201–04. [PubMed: 21537102]
- 48. van Kempen EEMM, Kruize H, Boshuizen HC, Ameling CB, Staatsen BAM, de Hollander AEM. The association between noise exposure and blood pressure and ischemic heart disease: a meta-analysis. Environ Health Perspect. 2002; 110:307–17. [PubMed: 11882483]
- 49. Tomei G, Fioravanti M, Cerratti D, et al. Occupational exposure to noise and the cardiovascular system: a meta-analysis. Sci Total Environ. 2010; 408:681–89. [PubMed: 19931119]

50. Davies H, van Kamp IV. Noise and cardiovascular disease: a review of the literature 2008–2011. Noise Health. 2012; 14:287–91. [PubMed: 23257579]

- 51. Huss A, Spoerri A, Egger M, Röösli M. for the Swiss National Cohort Study Group. Aircraft noise, air pollution, and mortality from myocardial infarction. Epidemiology. 2010; 21:829–36. [PubMed: 20881600]
- 52. Sørensen M, Hvidberg M, Andersen ZJ, et al. Road traffic noise and stroke: a prospective cohort study. Eur Heart J. 2011; 32:737–44. [PubMed: 21266374]
- 53. Gan WQ, Davies HW, Koehoorn M, Brauer M. Association of long-term exposure to community noise and traffic-related air pollution with coronary heart disease mortality. Am J Epidemiol. 2012; 175:898–906. [PubMed: 22491084]
- 54. Babisch W, Kamp I. Exposure-response relationship of the association between aircraft noise and the risk of hypertension. Noise Health. 2009; 11:161–68. [PubMed: 19602770]
- 55. Babisch W. Road traffic noise and cardiovascular risk. Noise Health. 2008; 10:27–33. [PubMed: 18270405]
- Evans GW. Child development and the physical environment. Annu Rev Psychol. 2006; 57:423–51. [PubMed: 16318602]
- 57. Evans, G.; Hygge, S. Noise and performance in adults and children. In: Luxon, L.; Prasher, D., editors. Noise and its effects. London: Whurr Publishers; 2007.
- 58. Hygge S, Evans GW, Bullinger M. A prospective study of some effects of aircraft noise on cognitive performance in schoolchildren. Psychol Sci. 2002; 13:469–74. [PubMed: 12219816]
- 59. Bronzaft AL. The effect of a noise abatement program on reading ability. J Environ Psychol. 1981; 1:215–22.
- 60. Lercher P, Evans GW, Meis M. Ambient noise and cognitive processes among primary schoolchildren. Environ Behav. 2003; 35:725–35.
- 61. Stansfeld SA, Berglund B, Clark C, et al. for the RANCH study team. Aircraft and road traffic noise and children's cognition and health: a cross-national study. Lancet. 2005; 365:1942–49. [PubMed: 15936421]
- 62. Clark C, Martin R, van Kempen E, et al. Exposure-effect relations between aircraft and road traffic noise exposure at school and reading comprehension: the RANCH project. Am J Epidemiol. 2006; 163:27–37. [PubMed: 16306314]
- 63. Berglund, B.; Lindvall, T.; Schwela, DH. Guidelines for Community Noise. World Health Organization (WHO); Geneva: 1999. http://whqlibdoc.who.int/hq/1999/a68672.pdf [accessed July 11, 2013]
- 64. Dang-Vu TT, McKinney SM, Buxton OM, Solet JM, Ellenbogen JM. Spontaneous brain rhythms predict sleep stability in the face of noise. Curr Biol. 2010; 20:R626–27. [PubMed: 20692606]
- 65. Basner M, Samel A, Isermann U. Aircraft noise effects on sleep: application of the results of a large polysomnographic field study. J Acoust Soc Am. 2006; 119:2772–84. [PubMed: 16708935]
- 66. Basner M, Müller U, Griefahn B. Practical guidance for risk assessment of traffic noise effects on sleep. Appl Acoust. 2010; 71:518–22.
- 67. Brink M, Basner M, Schierz C, et al. Determining physiological reaction probabilities to noise events during sleep. Somnologie. 2009; 13:236–43.
- 68. Cassel W, Ploch T, Griefahn B, et al. Disturbed sleep in obstructive sleep apnea expressed in a single index of sleep disturbance (SDI). Somnologie. 2008; 12:158–64.
- 69. Basner M. Nocturnal aircraft noise increases objectively assessed daytime sleepiness. Somnologie. 2008; 12:110–17.
- 70. Elmenhorst EM, Elmenhorst D, Wenzel J, et al. Effects of nocturnal aircraft noise on cognitive performance in the following morning: dose-response relationships in laboratory and field. Int Arch Occup Environ Health. 2010; 83:743–51. [PubMed: 20143082]
- 71. Jarup L, Babisch W, Houthuijs D, et al. the HYENA study team. Hypertension and exposure to noise near airports: the HYENA study. Environ Health Perspect. 2008; 116:329–33. [PubMed: 18335099]

72. Night noise guidelines for Europe. World Health Organisation (WHO); Copenhagen, Denmark: 2009. http://www.euro.who.int/\_\_data/assets/pdf\_file/0017/43316/E92845.pdf [accessed July 11, 2013]

- 73. Busch-Vishniac IJ, West JE, Barnhill C, Hunter T, Orellana D, Chivukula R. Noise levels in Johns Hopkins Hospital. J Acoust Soc Am. 2005; 118:3629–45. [PubMed: 16419808]
- 74. Hagerman I, Rasmanis G, Blomkvist V, Ulrich R, Eriksen CA, Theorell T. Influence of intensive coronary care acoustics on the quality of care and physiological state of patients. Int J Cardiol. 2005; 98:267–70. [PubMed: 15686777]
- 75. Parthasarathy S, Tobin MJ. Sleep in the intensive care unit. Intensive Care Med. 2004; 30:197–206. [PubMed: 14564378]
- 76. Xie H, Kang J, Mills GH. Clinical review: The impact of noise on patients' sleep and the effectiveness of noise reduction strategies in intensive care units. Crit Care. 2009; 13:208. [PubMed: 19344486]
- 77. Buxton OM, Ellenbogen JM, Wang W, et al. Sleep disruption due to hospital noises: a prospective evaluation. Ann Intern Med. 2012; 157:170–79. [PubMed: 22868834]
- 78. Messingher G, Ryherd EE, Ackerman J. Hospital noise and staff performance. J Acoust Soc Am. 2012; 132:2031.
- 79. Ryherd EE, Waye KP, Ljungkvist L. Characterizing noise and perceived work environment in a neurological intensive care unit. J Acoust Soc Am. 2008; 123:747–56. [PubMed: 18247879]
- 80. Blomkvist V, Eriksen CA, Theorell T, Ulrich R, Rasmanis G. Acoustics and psychosocial environment in intensive coronary care. Occup Environ Med. 2005; 62:e1. [PubMed: 15723873]
- 81. Richardson A, Thompson A, Coghill E, Chambers I, Turnock C. Development and implementation of a noise reduction intervention programme: a pre- and postaudit of three hospital wards. J Clin Nurs. 2009; 18:3316–24. [PubMed: 19732242]

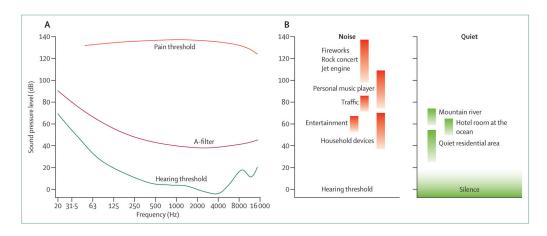
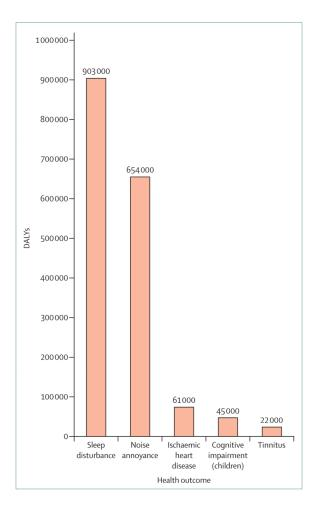


Figure 1. Sound pressure levels

(A) The sensitivity of the auditory system depends on sound frequency and sensitivity is highest between 2000 Hz and 5000 Hz (green line). The A-filter (dark red line) is a frequency-weighting of sound pressure levels that mimics the sensitivity of the auditory system (eg, low-frequency sounds contribute little to the A-weighted dB level). (B) A-weighted sound pressure levels for several environmental sounds, emphasising that whether or not a sound is perceived as noise depends largely on the context and the individual, and is only partly determined by its sound pressure levels. For example, spectators attending a rock concert might not perceive the music as noise, whereas residents in the vicinity of the venue might call it noise, even though sound pressure levels are much lower there than for inside.



**Figure 2. DALYs attributed to environmental noise exposure in Europe**According to WHO, <sup>14</sup> more than 1 million healthy life years (DALYs) are lost annually because of environmental noise exposure in European A-member states alone. Most of these DALYs can be attributed to noise-induced sleep disturbance and annoyance. DALYs=Disability-adjusted life years.

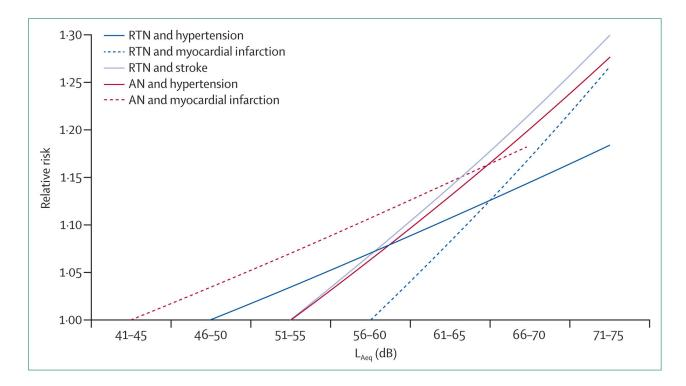


Figure 3. Exposure–response curves of road and aircraft noise and cardiovascular endpoints RTN and hypertension (24 studies, noise indicator  $L_{Aeq16h}$ ); RTN and myocardial infarction (five studies, noise indicator  $L_{Aeq16h}$ ); RTN and stroke (one study, noise indicator  $L_{DEN}$ ); AN and hypertension (five studies, noise indicator  $L_{DN}$ ); and AN and MI (one study, noise indicator  $L_{DN}$ ). RTN=road traffic noise. AN=aircraft noise.